
128 SYCAMORE ST. BUFFALO NY 14204

SUBMITTAL

Contractor: **Project:**



Bracing used to connect adjacent H-Stands. To be used at each location that an RTSSPBWIND is used, to add stability to tall stands, or to tie a system together to meet wind load requirements.

Framing: 1-5/8" x 1-5/8" perforated strut channel

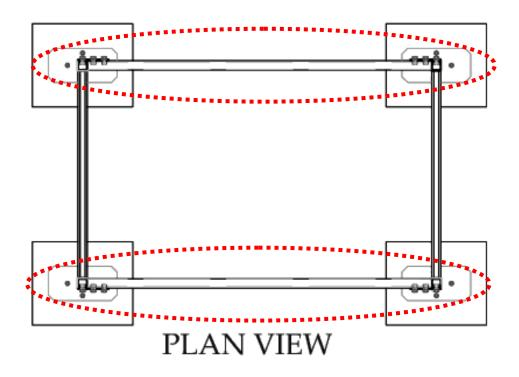
Strut finish: [Electrogalvanized], [Hot Dip Galvanized], or [Stainless Steel].

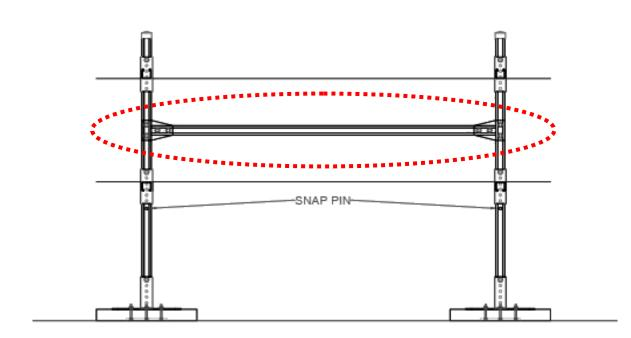
Hardware finish: [Electrogalvanized] or [Stainless Steel].

Installation Instructions:

- 1. Install H-Stands per instructions.
- 2. Preload (4) 1/2" channel nuts and bolts into each fitting
- 3. Attach fitting to upright at the desired height.
- 4. Install strut channel between H-stands using the (2) remaining free channel nuts and bolts.
- 5. Secure all hardware to 50ft/lbs.

SUBMITTAL





ELEVATION VIEW